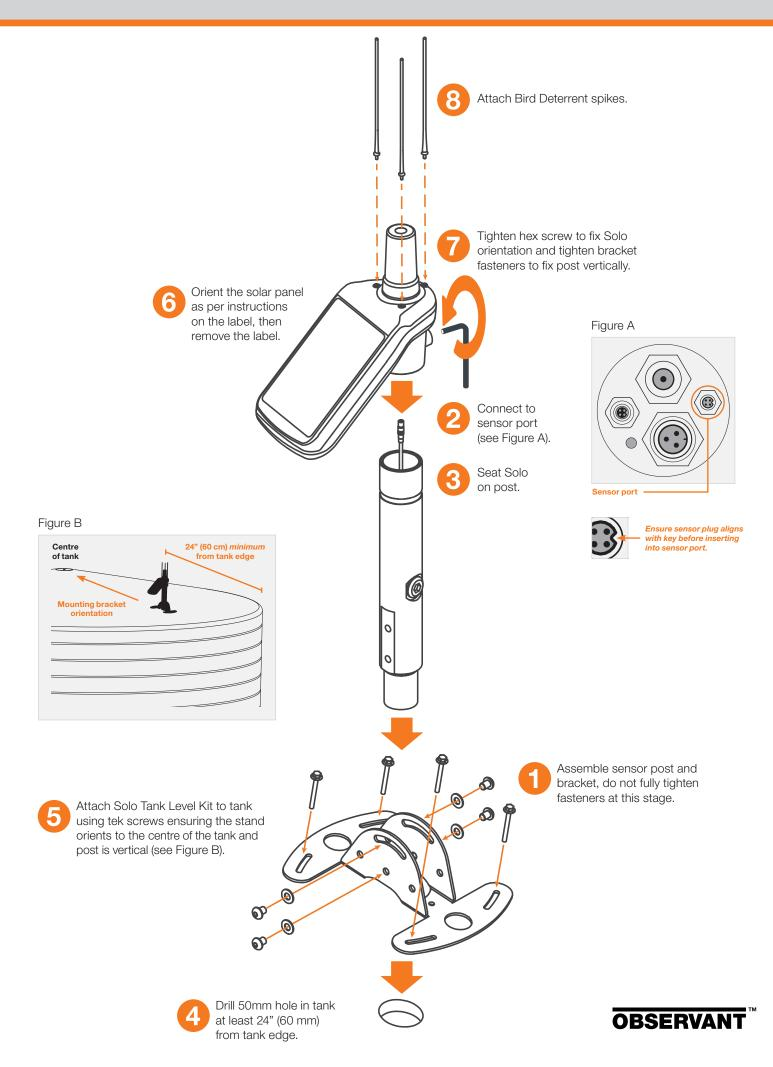

## Observant Solo Tank Monitoring Kit Installation Guide



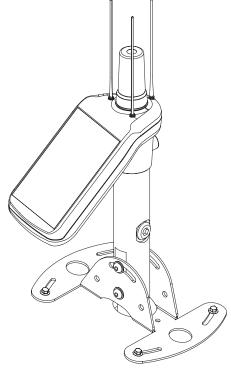
For further assistance, visit helpdesk.observant.net





Observant Solo<sup>™</sup> Tank Monitoring Kit Installation Guide





## **OBSERVANT**



**ΔΞΑΙΟΩΞΑ ΕΔΟΓΙΑΝΟΙΤΙΟΔΑ** 

• [6/6].

Power drill.

• 2" (50 mm) hole saw.

measurements (see back page).

• Tape measure required for height

• Ladder to access the tank roof safely.



Before going onsite, activate your account and equipment at observant.net/signup.



## INATALL

Follow the step-by-step instructions found in this installation guide to set up your hardware.



CO Log on to Observant Global<sup>TM</sup> to begin monitoring your water levels.